

Open Incubation toward 2020

Digital Garage, Inc.

FYE March 31, 2019 Financial Report

2019.5.10



Table of Contents

Mission and Business Model · · · · · · · · ·	3
Investment Highlights · · · · · · · · · · ·	7
Segment Performance Review · · · · · · ·	15
Progress at DG Lab · · · · · · · · · · · · · · · · · · ·	33
Appendix · · · · · · · · · · · · · · · · · · ·	39

Mission & Business Model











As a

Context Company

Digital Garage creates innovative
business context for the new
Internet age and provides unique
business solutions for new
lifestyles, society, and industries by
linking

Real & Cyber

Local & International

Marketing & Technology

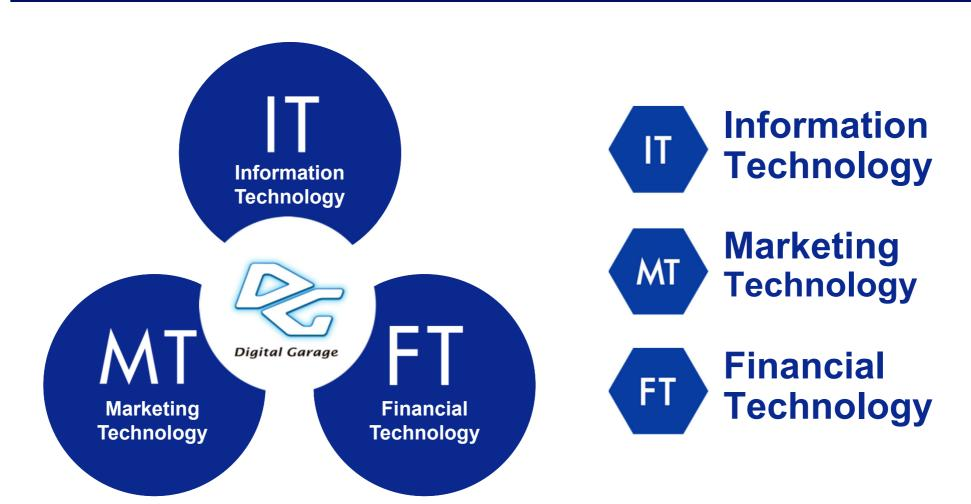
Present & Future







Producing and incubating Internet businesses by optimizing our 3 core strengths: IT, MT, and FT

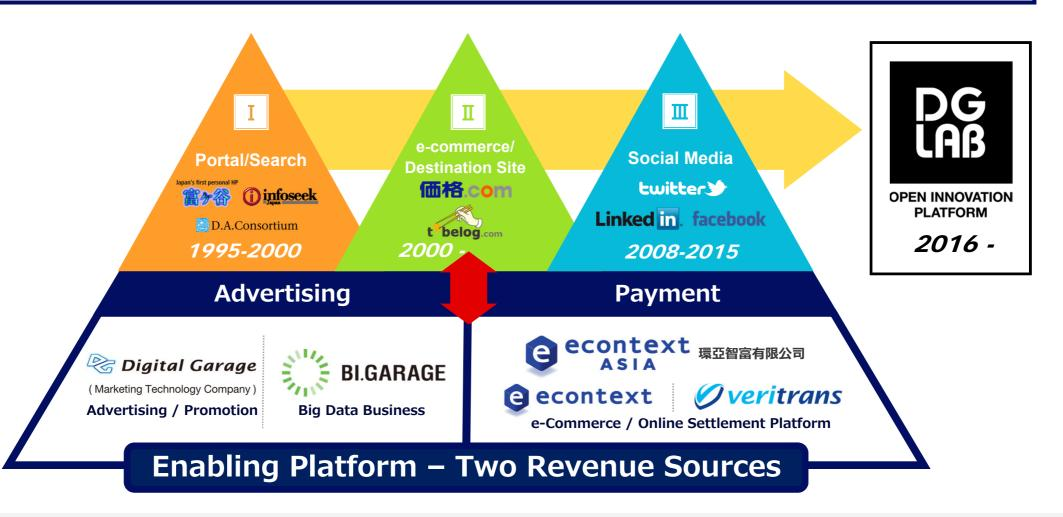




Enabling Platform for DG's Incubation Model



DG continues to incubate and develop unique Internet services through its Enabling Platform since the early days of the Internet



Investment Highlights

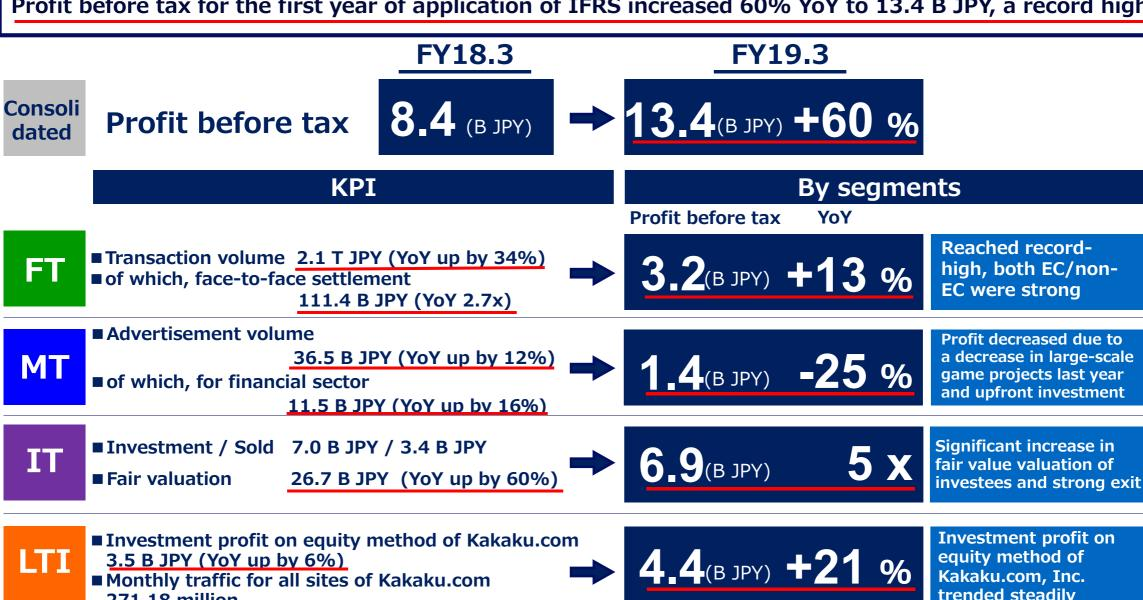




Financial Results Highlights



Profit before tax for the first year of application of IFRS increased 60% YoY to 13.4 B JPY, a record high



271.18 million







Voluntary application of IFRS from the consolidated financial statements of fiscal year ending March 2019

 \sim Reflect the revenue structure of FT/MT and the fair value assessment of the investment business more appropriately \sim

Reflecting the Group's business more appropriately in the IFRS financial statements

■ IT / LTI: Appropriately record appraised value on

the balance sheet by evaluating the fair

value of investee companies

■ FT / MT : Reflect revenue structure more clearly by

changing from the traditional

presentation of gross amount to the

presentation of net revenue

I Improving comparability of financial information in global capital markets

Strengthening Group management/ Improving capability for M&A and organizational restructuring



FY19.3 Consolidated P/L Summary (IFRS)



Revenue increased 40% YoY to 35.6 B JPY, profit before tax increased 60% to 13.4 B JPY, and profit increased 52% to 9.8 B JPY

 \sim Revenue in recurring business grew by 25% YoY, revenue in operational investment securities increased 6 times YoY \sim

any in Millions	FY18.3	FY19.3	YoY	FY19.3	vs Forecast
JPY in Millions	(Result)	(Result)	(%)	(Forecast)	(%)
Revenue	25,503	35,687	+39.9	33,500	+6.5
Revenue in recurring business	18,141	22,713	+25.2		
Revenue in operational investment securities	1,007	6,090	6.0 X		
Other income	2,111	1,933	-8.4		
Finance income	764	117	-84.7		
Share of profit of investments accounted for using equity method	3,481	4,835	+38.9		
Expenses	17,127	22,264	+30.0		
Cost of sales	7,187	10,401	+44.7	•	
Selling, general and administrative expenses	9,095	11,296	+24.2		
Other expenses	542	332	-38.8		
Finance costs	303	235	-22.5		
Profit before tax	8,376	13,424	+60.3	9,000	+49.2
Profit attributable to owners of parent	6,412	9,771	+52.4	6,200	+57.6

NOTE: The above profit before tax refers to the profit before tax of continuing operations excluding discontinued operations



FY19.3 Consolidated Segment P/L Summary (IFRS)



Double-digit revenue growth in all business segments

 \sim MT's profit fell 25% YoY, but FT and LTI both posted double-digit profit growth and IT's five-fold jump \sim

JPY in Millions	FY18.3	FY19.3	YoY	FY19.3	vs Forecast
	(Result)	(Result)	(%)	(Forecast)	(%)
Revenue	25,503	35,687	+39.9	33,500	+6.5
FT Financial Technology	5,929	6,693	+12.9	6,500	+3.0
MT Marketing Technology	9,939	13,676	+37.6	14,500	-5.7
IT Incubation Technology	2,553	8,022	3.1 X	3,100	2.6 X
LTI Long Term Incubation	6,301	7,133	+13.2	6,500	+9.7
Profit before tax	8,376	13,424	+60.3	9,000	+49.2
FT Financial Technology	2,809	3,174	+13.0	3,200	-0.8
MT Marketing Technology	1,856	1,390	-25.1	2,250	-38.2
IT Incubation Technology	1,321	6,889	5.2 X	1,350	5.1 X
LTI Long Term Incubation	3,621	4,378	+20.9	3,450	+26.9

NOTE: Segment revenue and profit before tax are before elimination of intersegment transaction and corporate revenue and expenses.



FY19.3 Consolidated B/S Summary (IFRS)



JPY in Million	FY18.3	FY19.3	Difference	Reason for o	change / Remarks	
Current assets	78,776	99,186	+20,410			
Cash and cash equivalents	39,450	48,154	+8,704	Raising funds by issuing CB, Share buy-back, Loan repayments etc		
Trade and other receivables	21,330	23,254	+1,924	Relating to FT business		
Operational investment securities	16,745	26,695	+9,950	New investments and increase in fair	r value of investee companies	
Non-current assets	40,769	47,704	+6,935			
Goodwill	7,959	6,575	-1,384	Decrease due to sale of shares and i	mpairment	
Investments accounted for using equity method	13,915	19,139	+5,224	Increased investment profit on equit investees	y method, Increases in fair value of equity method Fund	
Other financial assets	5,010	6,662	+1,652	New investments and increase in market value of listed shares		
Total assets	119,545	146,890	+27,345			
Current liabilities	48,044	52,420	+4,376			
Borrowings	4,623	2,211	-2,413	repayment of borrowings Relating to FT business, etc		
Trade and other payables	39,407	45,799	+6,392			
Non-current liabilities	28,302	47,125	+18,822			
Bonds and borrowings	19,243	35,959	+16,716	CB issuance, partially appropriated funds procured through the issuance of convertible bond		
Deferred tax liabilities	2,754	4,744	+1,990	repayment of borrowingsEstimated taxes related to unrealized	dains on securities	
Total liabilities	76,346	99,545	+23,199		air value of investee companies: 26.7 B JPY	
Total equity	43,199	47,345	+4,146		eached 22%, exceeding the Mid-term target	
Total equity attributable to owners of parent	42,717	46,609	+3,892	of 200		
Share capital	7,465	7,504	+39			
Capital surplus	3,748	4,235	+487		FY18.3 FY19.3	
Treasury shares	-26	-5,026	-5,000	- Acquisition of treasury shares	<u> </u>	
Other components of equity	1,575	1,303	-272	<u> </u>		
Retained earnings	29,955	38,593	+8,638	Increased profit	ROE 16 % → 22 %	
				_		

Non-controlling interests

Total liabilities and equity

483

119,545

736

146,890

+254

+27,345

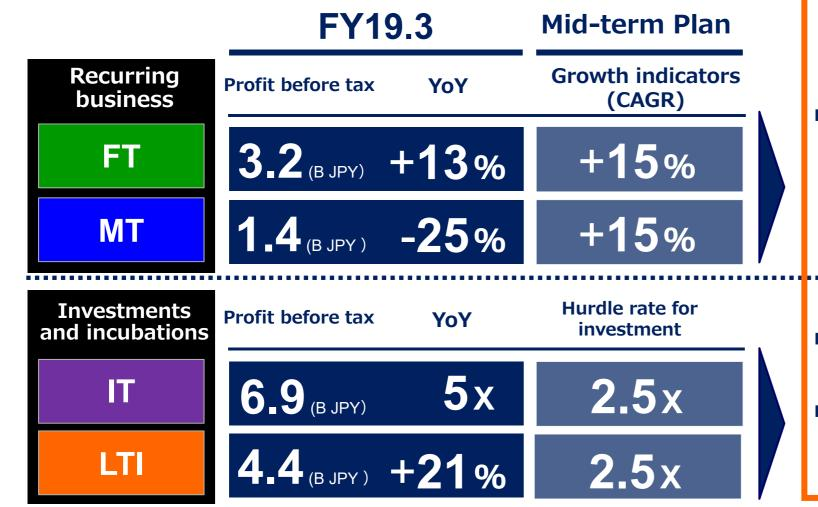


FY20.3 Forecast and Target (IFRS)



Recurring business expected to grow 15% YoY, investments and incubations to ROI 2.5x

 \sim Consolidated forecasts are not disclosed due to difficulties in reasonable calculation, but the Mid-term Plan targets for each segment are not changed \sim



FY20.3

- Targeting YoY growth of +15%, expects double-digit Profit before tax growth in recurring business (FT and MT)
- Promote investments and returns based on a ROI 2.5
- Expecting strong performance of Kakaku.com, Inc.



FY20.3 Dividend Forecast (IFRS)



Dividend forecast not yet determined due to non-disclosure of financial forecast

 \sim Based on the target dividend payout ratio of 20% in the Mid-term Plan, striving to achieve an optimal balance among growth investments, financial soundness, and shareholder returns \sim

Divid	end	Pol	CV

Ensuring an optimal balance between "promoting investment for growth" and "ensuring financial soundness", while enhancing "returns to shareholders"

	Targeting a dividend payout ratio of
	20%, taking into account actual cash
	flows, while securing retained
	earnings necessary for growth
d	investments and strengthening the
u	financial base
	Adjustments such as deducting fair value valuation

adjustments, such as deducting fair value valuation gains and losses from Profit before tax, will be made based on the profit before tax ratio of fair value valuation gains and losses without cash flows.

Share
buyback

Dividen

Implementing a shareholder return policy flexibily that contributes to the improvement of capital efficiency in accordance with its share price, taking into account its business performance and financial condition.

		FY18.3	FY19.3	FY20.3
Di Maria	Interim	0 Yen	0 Yen	_
Dividend per share	Year-end	24 Yen	28 Yen	_
•	Total	24 Yen	28 Yen	_
	 [
Total dividend		1.1B JPY	1.3B JPY	
Share buyback			5.0B JPY	
Dayout ratio	JGAAP	21 %	_	
Payout ratio	IFRS	18 %	13 %	
Total return	JGAAP	21 %	_	
ratio	IFRS	18 %	64 %	

Segment Performance Review



Business Highlights



< Major highlights of 4 segments >

EC Payment

Non-EC / Alliances

- Continued high growth exceeding EC market. Substantial increase in profits. Transaction volume in public financing sector and data processing payment expanded.
- ANA Digital Gate's <u>Face-to-Face Payment (mPOS) transaction volume</u> grew steadily. Started <u>post-settlement business</u> through JV with Nissen Co., Ltd
- Established a JV with TOSHIBA TEC CORPORATION, which has the largest share of the POS market in Japan and overseas, to provide multi-payment services.

Digital marketing

Data science

- As the Internet advertising industry is entering a turning point, we are promoting growth strategies across all segments, with FT, which are performing soundly. Building the JR Kyushu Group's CRM and Payment Platform as the first step
- Strengthen data science business utilizing proprietary data across the Group. As the secretariat of the Japan Premium Media Consortium, promoting a variety of demonstration experiments linking national clients with high-quality media.



Investment(DGI)

Incubation (ONL)

- Promoting < Global Incubation Stream > linking the United States, Japan, Asia, and Europe
- Resi-Tech: Established a cross-industry accelerator originating in Japan that specializes in the housing and lifestyle fields in collaboration with seven major real estate and construction companies in November 2018. Started the program in April 2019.
- BioHealth: Formed a consortium with 22 companies, including major pharmaceutical and medical-related companies, and launched an accelerator program specializing in the biohealth field. The first Demo Day was held.



Kakaku.com, Inc.

New business

- Steady growth in "Tabelog" and "New Media", in addition to Kakaku.com
- Crypto Garage, Inc. received official authorization to conduct the first finance project under the "Regulatory Sandbox"* by Cabinet Office in Japan. Launching test the issuance of JPY tokens and the delivery versus payment settlement service between the token and crypto assets.

^{*}The Act is to develop an environment in which businesses are able to conduct demonstration tests and pilot projects for new technologies and business models that are not envisaged under existing regulations with a limited number of participants and within the predetermined implementation periods. (ref. METI)

FT Segment



		Revenue	Profit before tax
FY18.3	JGAAP	20,956 M JPY	2,539 M JPY
	IFRS	5,929 M JPY	2,809 M JPY
FY19.3	IFRS	6,693 M JPY	3,174 M JPY

econtext ASIA Ltd.

Payment corporation to expand e-commerce platforms globally



➤ econtext, Inc.

Integrates online and offline business as the convenience store payment pioneer



➤ VeriTrans Inc.

Provides leading e-commerce payment solutions



➤ ANA Digital Gate, Inc. (49% stake/equity method)

Develops and offers the new payment solution by FinTech



➤ SCORE Co., Ltd (49% stake/equity method)
Development of post-settlement payment business and various financial businesses utilizing settlement data



SCORE Payment Service

➤ TD Payment Corporation (49% stake/equity method)

Offers multiple payment solutions for POS systems



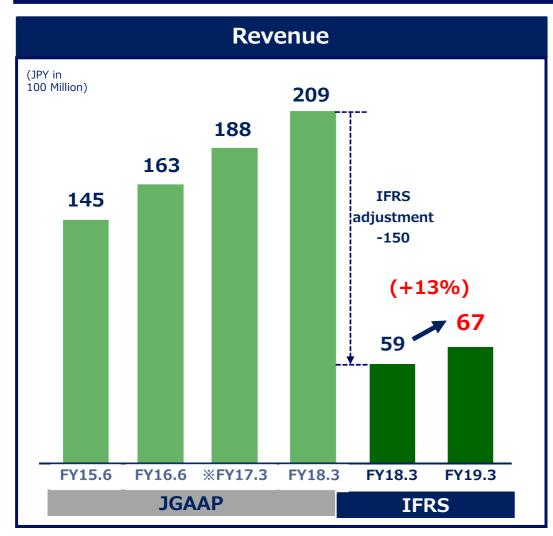


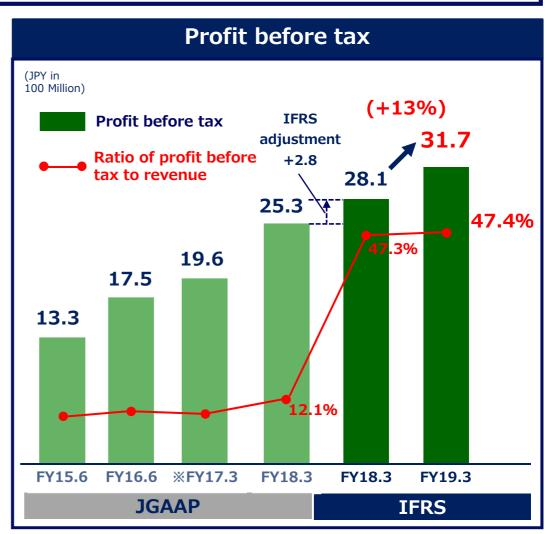




Revenue rose 13% YoY, profit before tax marked 3.17B JPY, +13% YoY

 \sim Revenue is presented on a net basis, and profit before tax marked record-high \sim





*Figures for FY17.3 are annualized due to a nine-month irregular accounting period.

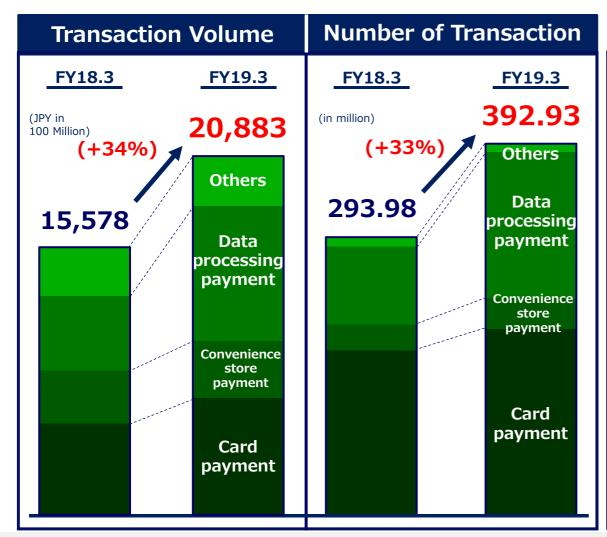


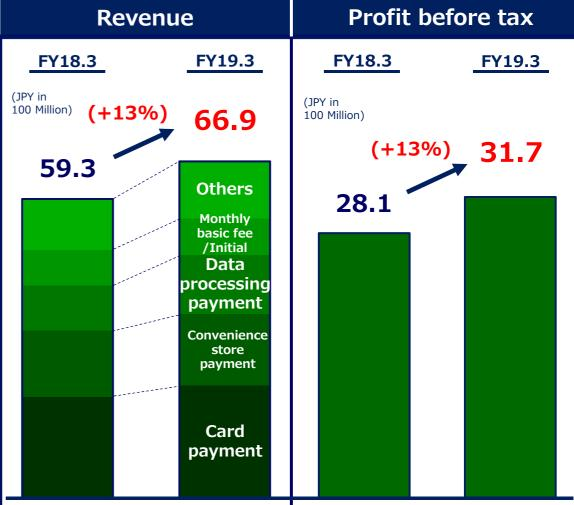
FT Segment Highlights



Transaction volume marked approx. 2.1T JPY, +34% YoY, number of transaction increased to 390 million, +33% YoY

Contributions from data processing, which provides personal authentication and sales processing services related to credit card payments







FT Segment – Progress of Strategies



Developing the new growth area as a payment platformer in FinTech

 \sim Following Non-EC payment and face-to-face payment, promoting public fund payment and post-settlement payment \sim

Growth Strategy 1

Non-EC payment/ Face to face payment

- QR code payment
- Specific market (Real estate/ Restaurants/ Funeral etc)
- New area (public fund payment/ utility fees payment etc)

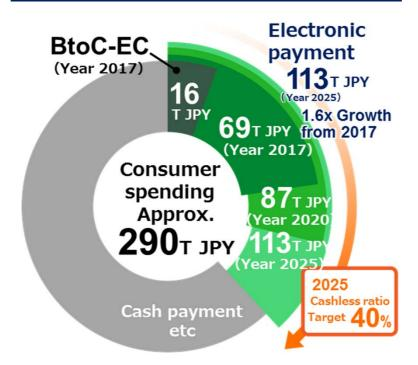


■ QR code payment : Alipay, WeChatPay



- Remittance service CASHPOST
- Undertaking the collection business by credit card of the National Pension Insurance, and payment of national taxes at convenience stores (public finance sector)

Market Environment



Theme in FT segment

Cashless

- ✓ Inbound
- Vitalizing the local economies
- Next generation payment (FinTech)

Growth Strategy 2

Alliance

- Payment cooperation with business partners having large customer base
- Tie-ups with major overseas payment companies



■ Expand payment methods through tieups with strategic partners ANA Group, Nissen, and TOSHIBA TEC







 Provide local settlement solutions in Japan to overseas payment service providers and support global e-commerce

(Ref. METI, Card Wave, Inc.)





П	Marketin	g Technology Segment		
			Revenue	Profit before tax
FY1	8.3	JGAAP	34,938 M JPY	1,936 M JPY
		IFRS	9,939 M JPY	1,856 M JPY
FY1	9.3	IFRS	13,676 M JPY	1,390 M JPY

➤ Marketing Technology Company



Supports client's business through performance-based ads, Online to Offline strategy and web marketing

(Marketing Technology Company)

▶ DG Communications Co., Ltd.

Provides solutions that make people's lives more comfortable, mainly through the real estate advertising business



▶ BI.Garage, Inc.

Develops and provides ad products incorporating data science, social marketing, and cutting edge ad technology



➤ NaviPlus Co., Ltd.

Offers website support tools including personalized recommendation engines



➤ CyberBuzz, Inc. (25% stake/equity method)

Provides the social media marketing platform structured with influencers as its center part



➤ DG MARKETING DESIGN, Inc. (20% stake/equity method)
Established on June 25th, 2018 and its predecessor is Business Design Company



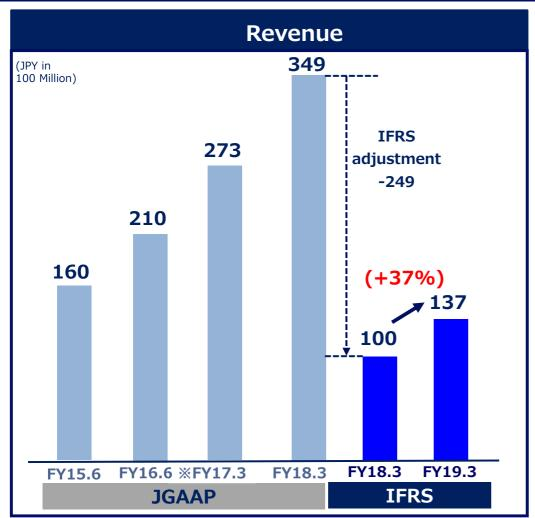


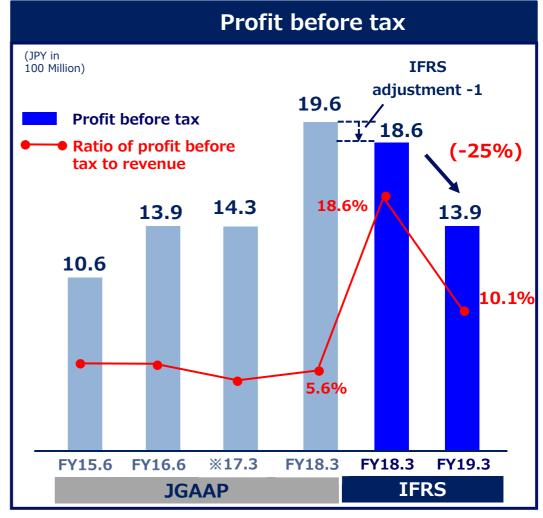




Revenue marked 13.7B JPY, +37% YoY, and profit before tax decreased to 1.39B JPY, -25% YoY

Advertising for financial and real estate fields was strong. Profit decreased due to upfront investment in new projects and personnel expansion ~



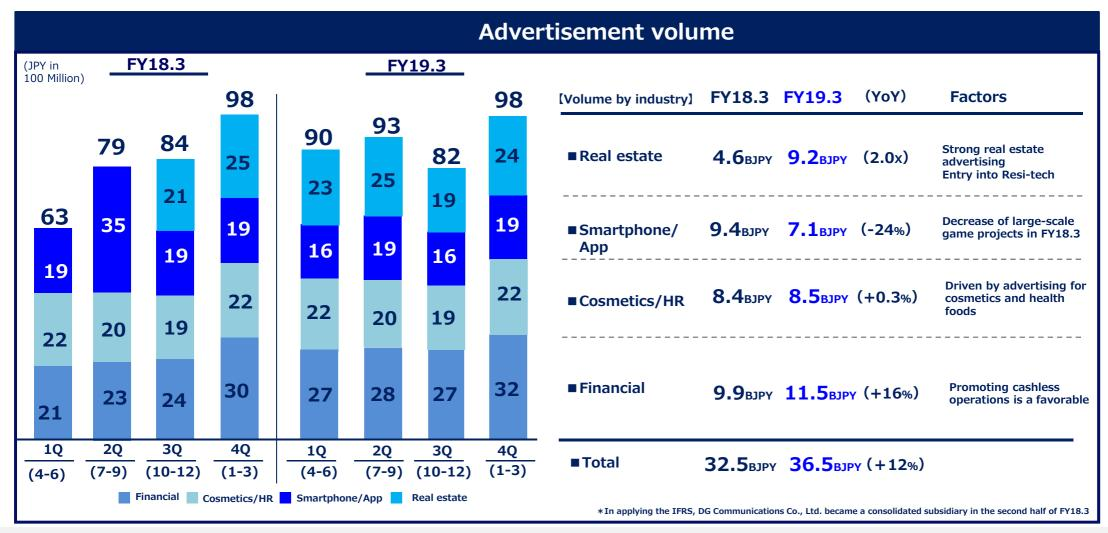


****Figures for FY17.3** are annualized due to a nine-month irregular accounting period.





Advertisement volume rose 4.0 B JPY, +12% YoY, especially for financial fields was strong, up 16% \sim Earnings slump bottomed out due to the decrease of large-scale game projects in FY18.3 \sim





MT Segment Highlights



Strategy for the Business Environment Changes



<Marketing Technology Company>
Financial / Collaborate with FT

Promote growth strategies across segments, with FT.
Building the JR Kyushu Group's CRM and Payment Platform as the first step



<DG Communications Co., Ltd.>
Real estate / Collaborate with ONL

Launch of "Open Innovation Program" for the Real Estate Developer Industry







<CyberBuzz, Inc.>
Social Media Marketing

Strengthen social media marketing

Capital participation in "Cyber Buzz" as largest external shareholder



<Media Consortium Planning Office>
National Client

Optimizing Advertising Value in Collaboration with National Clients In charge of the secretariat of "the Japan Premium Media Consortium"

Leading data scientists in Japan



Next-generation data technology



< Strengthen data science business across FT / MT / LTI >

BI. Garage transaction volume

YoY +62%

Increased advertising business from national clients by menu developed mainly by DG and Kakaku.com

Racing Property Digital Garage Kakaku.com

Number of clients

 $\left\langle \begin{array}{c} \text{FY18.3} \\ 45 \end{array} \right\rangle \xrightarrow{\text{FY19.3}} \left\langle \begin{array}{c} \text{123} \end{array} \right\rangle$



Assigned C.D.O.(Chief Data Officer) to promote open innovation outside the advertising field



IT Segment



Ⅲ Incubation Technology Segment					
			Revenue	Profit before tax	
FY18.3	JGAAP		3,123 M JPY	1,325 M JPY	
	IFRS		2,553 M JPY	1,321 M JPY	
FY19.3	IFRS		8,022 M JPY	6,889 M JPY	
➤ DG Incubation, Inc. Invests in and incubates cutting-edge internet startups			OG INCUBATION		
➤ Open Network Lab, Inc. Provides support to internet-business entrepreneurs with global visions			Open	Network Lab	
	Daiwa Ventures, Inc. (5	50% stake/equity method) tups with next-generation technolo	ogies DG I	Daiwa Ventures	
	tal Garage US, Inc. S-based global strategy headqua	rters	717		
➤ DG Technologies, Inc.			DG TECH		

Some businesses in DGHQ segment have transferred to IT segment, therefore figures on FY18.3 updated with the current category.

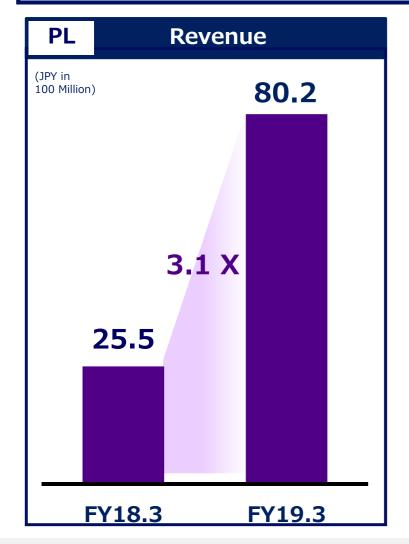
Drives strategic technology development with DG Lab

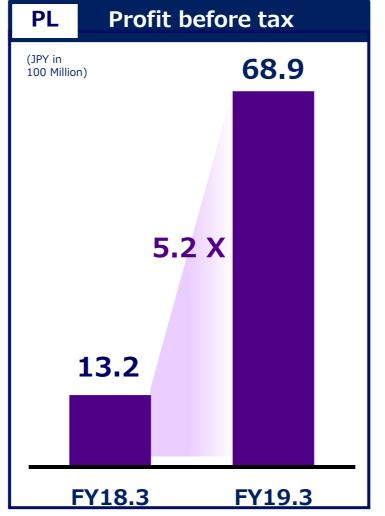


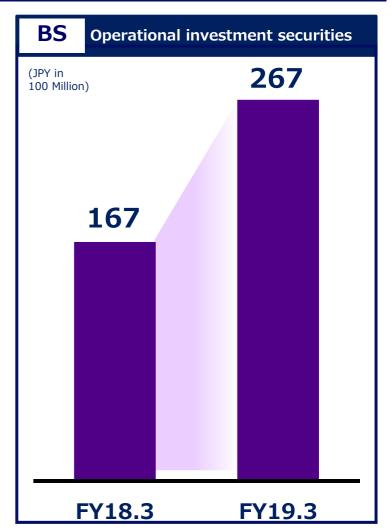


Growth in unrealized gains on fair value valuation due to adoption of IFRS, Profit before tax 5x YoY

 \sim Focus on nurturing start-ups to increase the value of investees \sim









IT Segment Highlights



Expand investment in North America, mainly Silicon Valley

 \sim Newly invested 7.0B JPY in FY19.3 \sim

Portfolio by regions (book value at end of year)
 Operational investment securities: 26.7B JPY





Transform antiquated power wheelchair into an intelligent personal electric vehicle, focusing on an approachable and aesthetically pleasing powered vehicle.

Panair [Japan]



MONST-A-RLAB

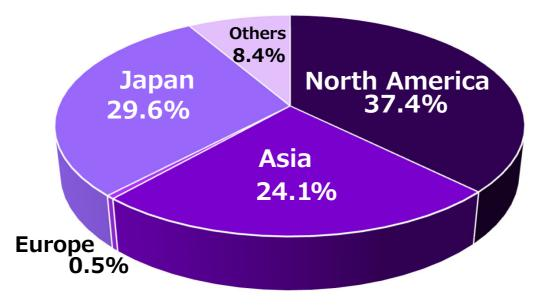
Provides "Panair Cloud", an automated electricity retail platform that uses cloud computing and artificial intelligence.

Operates Sekai Lab, a global outsourcing

around the world to request development

platform that allows engineers from

Monstar Lab [Japan]



Sen Do Technology [Vietnam]

Sendo

Operates Sendo, a marketplace for C2C and B2C in Vietnam, and provides electronic wallet services

Droom [India]



A leading online marketplace for new and second-hand automobiles in India

> = New





Provider of a mobile application intended to offer a HTML5 game development platform.



Grub Market [US]



GrubMarket

Develop a leading marketplace platform specializing in fresh organic foods

MX Technologies [US]



Offers a PFM (personal financial management) tool for financial institutions in the US.

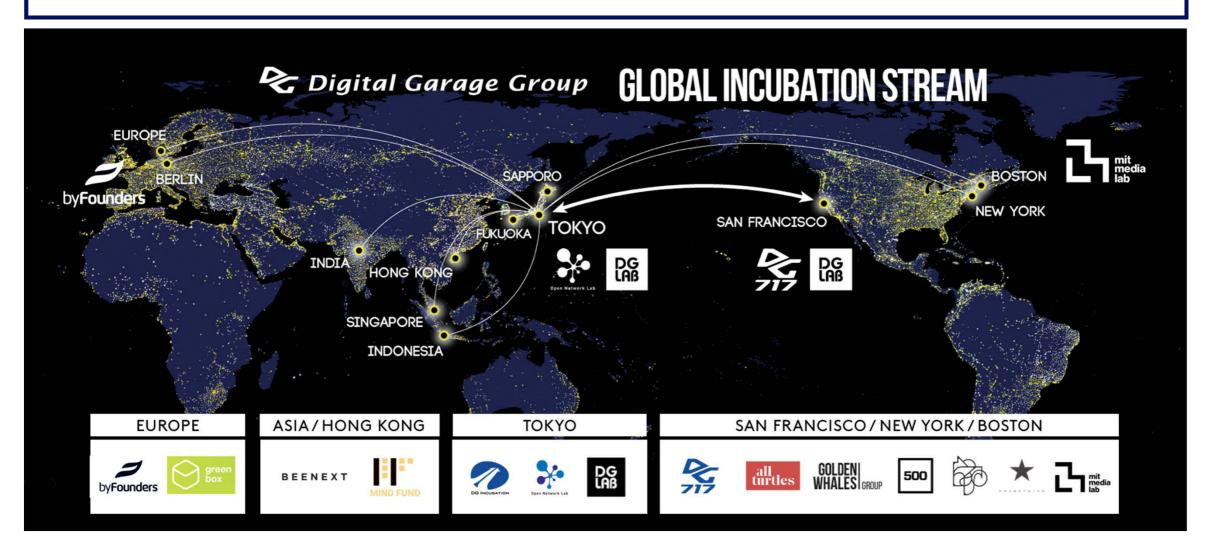


IT Segment Highlights – 1) Global Incubation Stream



Collaboration among the United States, Japan, Europe and Asia "Global Incubation Stream"

 \sim Identifying leading investment projects and strengthening business development/ incubation systems \sim





IT Segment Highlights – 2) Seed Accelerator Program



RESI-TECH

Expansion into various categories derived from Japan's First Seed Accelerator Program Open Network Lab

~ Started a business development program specializing in specialized fields and areas~



<2010~2019>

Started as Japan's first seed accelerator program and grew steadily

Launched in 2010 10th year of FY19.3

The 18th period ended The 19th offering

More than 100 startups graduate

Resi-Tech

Industry's first cross-sectional consortium specializing in the residential and lifestyle sectors



Supported by

コスモスイニシア

KaKaKu.com



Bio Health

22 sponsoring companies Japan's first open innovation program



Open Network Lab

HOKKAIDO

With the D2Garage of a JV with Hokkaido Shimbun, the industry, government, and academia will collaborate to expand throughout the region



Supporters





LTI Segment



IV Long-term Incubation Segment

		Revenue	Profit before tax
FY18.3	JGAAP	1,150 M JPY	3,176 M JPY
	IFRS	6,301 M JPY	3,621 M JPY
FY19.3	IFRS	7,133 M JPY	4,378 M JPY

➤ Kakaku.com, Inc. (20% stake/equity method)

Operates purchase support service, Kakaku.com and restaurant review and restaurant service, tabelog, etc.



➤ Crypto Garage, Inc.

Promoting development of advanced financial services utilizing blockchain technology and cryptography technology with Tokyo Tanshi Co., Ltd.



➤ ACADEMIE DU VIN

Operates wine schools and wholesaling wine.



➤ **DK Media, Inc.** (50% stake/equity method)

Internet media business utilizing fashion magazines by Kodansha



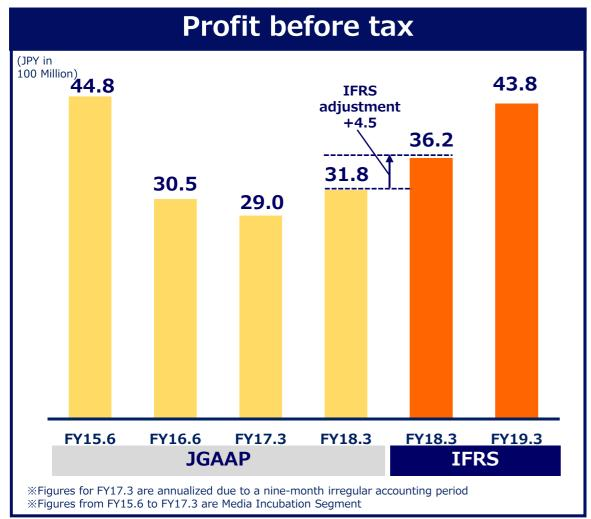


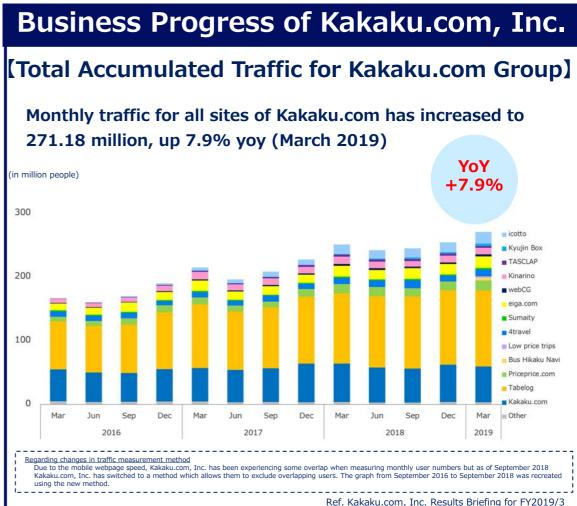
LTI Segment Highlights



Profit before income taxes marked 4.4B JPY, +21% YoY. Investment profit on equity method of Kakaku remains robust

 \sim "Tabelog" and "New Media" performed well \sim







LTI Segment – Promote Blockchain Financial Business



Accelerating commercialization of blockchain-based financial services

~ Developed P2P protocols, following SETTLENET ~

For video of Crypto Garage/SETTLENET/P2P, click HERE

September 2018



Established Crypto Garage, Inc., a JV with Tokyo Tanshi Co., Ltd.

December 2018



Capital and business alliance with Blockstream

February 2019



Launched SETTLENET and Authorized by Regulatory Sandbox in Japan

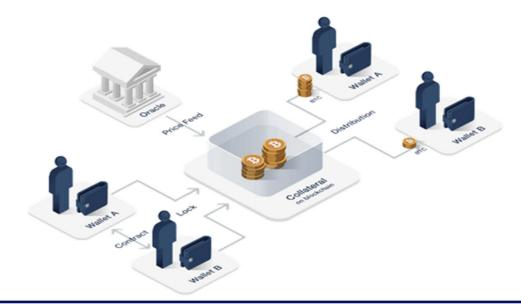
April 2019



Developed P2P protocol based crypto asset derivative

Outline

- ◆ Concluded and implemented a transaction with Blockstream to hedge Bitcoin price fluctuation risk, and completed Proof of Technology.
- ♦ Aim to contribute to the formation of a sound market in which lead more businesses to participate in transaction by eliminating counterparty risk, reducing transaction costs and providing solution to hedge price fluctuation of cryptographic assets.



Progress at DG Lab







Summary

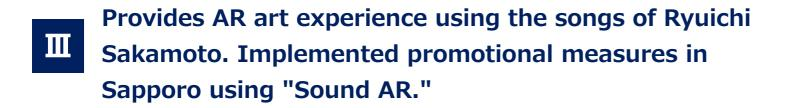




Jointly developed Personal Health Record services in collaboration with Welby Inc., a provider of healthcare and medical information-related services.



Welby was listed on the TSE Mothers market in March 2019.





IV

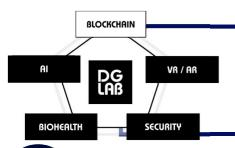
DG Lab Fund formed the second fund following the first fund.





Progress at DG Lab (Blockchain)





Accelerating R&D, business development, and ecosystem building that centered on the highest level of technological expertise of DG Lab developer team. Continuing technological development to create next-generation businesses.

BLOCK CHAIN

Support for commercialization

Supporting Crypto Garage's service development



A P2P Protocol based crypto asset derivative

DLCs (DG Lab deliverable) Smart Contract technology that enables conditional payments based on future projections

DG Lab supports the development of the P2P protocol "P2P derivatives," which realizes derivative transactions in crypto assets developed by Crypto Garage. This protocol uses the smart contract technology "DLCs (Discreet Log Contracts)," which delivers conditional payments based on future projections developed by DG Lab in collaboration with MIT Media Lab. DG Lab aims to develop businesses in other blockchain fields.

Expansion of ecosystem

Full support for Scaling Bitcoin





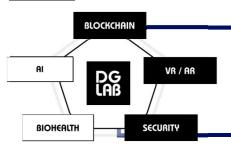
On October 6-7, 2018, DG Lab organized Scaling Bitcoin, an international conference held at Keio University, which brings together Bitcoin developers and academics from around the world. DG Lab fully cooperated as a local support organization and DG Lab engineer also appeared as presenters.

In general, there is a shortage of blockchain engineers. DG Lab believes that training and enlightenment of engineers are essential to the development of the industry, and will continue to work for expansion of the blockchain ecosystem.



Progress at DG Lab (AI × BioHealth)





DG is the largest external shareholder

Took steps to create new businesses in collaboration with partners using DG Lab's technological capabilities. Adapted a multi-disciplinary approach to achieve commercialization.

BIO HEALTH x AI

Joint development

Joint development of Personal Health Record business



In collaboration with Welby, DG Lab is promoting the aggregation business of personal health record and medical information (PHRs). Jointly developing PHR services utilizing advanced technologies such as blockchain and AI, where DG Lab is conducting R&D. In the future, DG Lab and Welby will collaborate with local governments, national health and healthcare institutions, pharmaceutical companies, and health-related businesses to build a platform for personal health record and medical information.

BIO HEALTH

Expansion of ecosystem

"Open Network Lab BioHealth" 1st batch ends



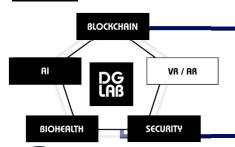


The first batch of "Open Network Lab BioHealth" accelerator program, which specializes in the biotechnology and healthcare fields, was completed. Four companies were selected from 56 applicants of technology-based ventures, and their growth were supported with partners and experts, including major pharmaceutical companies. In the future, the program will expand in cooperation with domestic and overseas partners and experts.



Progress at DG Lab (VR/AR)





Successfully discovered technology seeds and conducted several PoCs, which will lead to commercialization. Accelerating efforts to create businesses utilizing new technologies.

AR Discovery of technological seeds and demonstration

Providing AR art experiences using Ryuichi Sakamoto's music





On October 1-8, 2018, DG Lab conducted a demonstration experiment of "Sound AR" in collaboration with J-WAVE and Mori Building, combining location information and audio content at Roppongi Hills. Using the "WEB-AR" technology, which allows users to experience AR technology only with the browsers developed by DG Lab, Ryuichi Sakamoto's music, scenery, and AR art were synchronized for installation art in several locations within Roppongi Hills using smartphones.

Demonstration experiments for commercialization

Implemented promotional measures in Sapporo using "Sound AR"





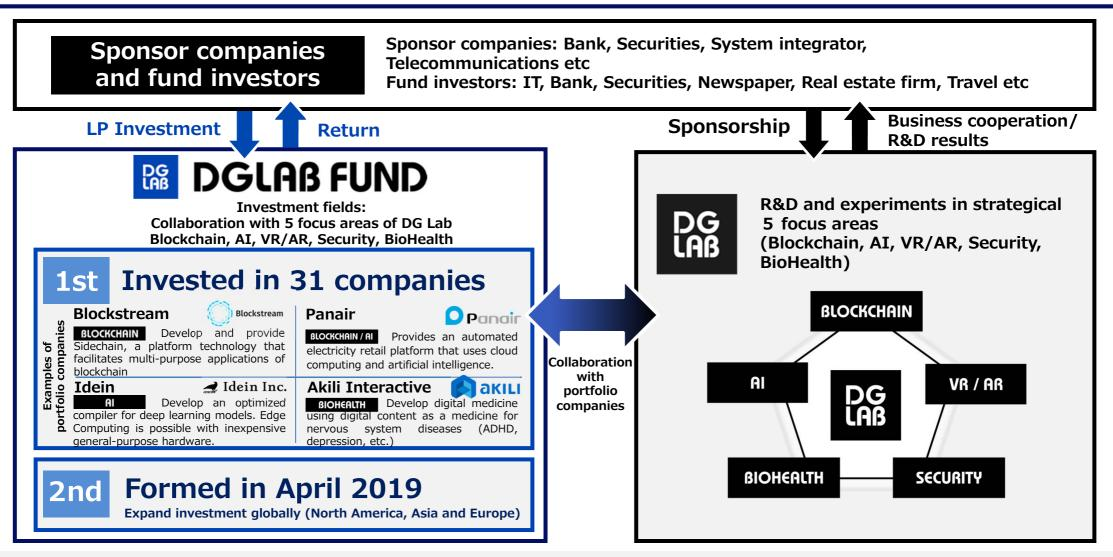
During the Sapporo Snow Festival held on February 4-11, 2019, promotional measures were implemented using "Sound AR." Leveraging its "WEB-AR" technologies, DG Lab provided content that collects SEKAI NO OWARI songs in stamp rally format at multiple locations in the venue, and also implemented sales promotion measures to receive coupons by checking in to neighboring stores. Going forward, DG Lab will promote the utilization in the areas of events and entertainment.

Progress at DG Lab Fund



Established the DG Lab 2nd Fund following the 1st Fund

∼Accelerating the Global Incubation Ecosystem of large enterprises and startups**∼**



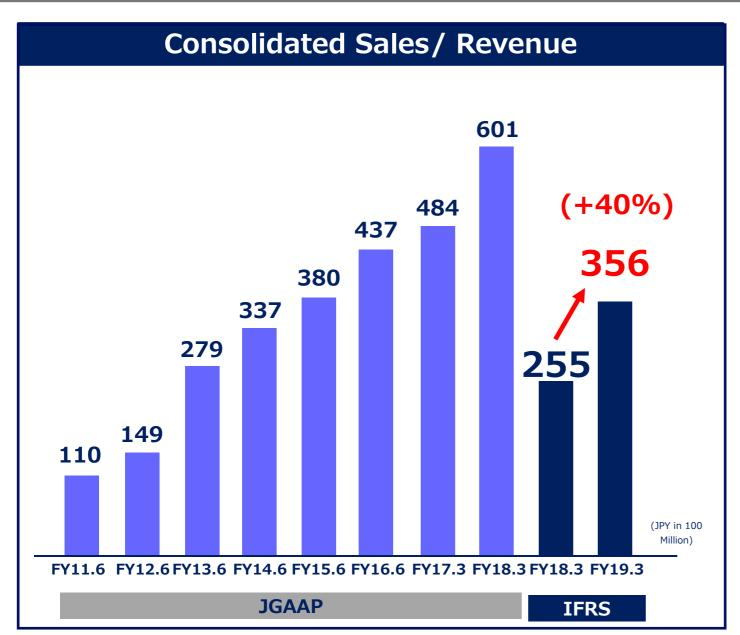
Appendix





Financial Results: Consolidated Sales/ Revenue





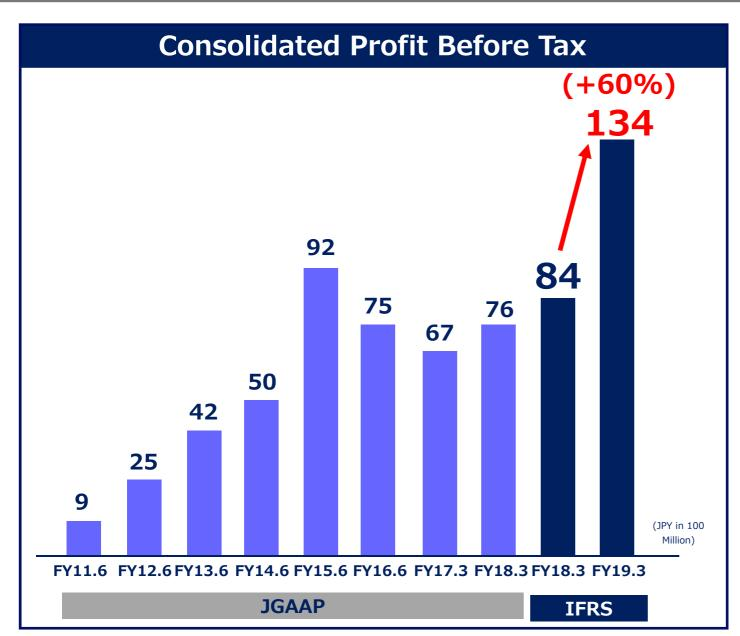
- Revenue increased 40%
 YoY to 35.6B JPY
- Double-digit revenue growth in all business segments

****Figures for FY17.3 are annualized due to a nine-month irregular accounting period.**



Financial Results: Consolidated Profit Before Tax





Profit before tax posted record-high income of 13.4B JPY, up 60% YoY

■ MT profits declined, but both FT and LTI profits rose by double-digit figures, while IT profits rose significantly, 5X.

****Figures for FY17.3** are annualized due to a nine-month irregular accounting period.



⋄ Financial Results: Consolidated PL (IFRS)



ADV to MULTING	FY2018.3	FY2019.3
JPY in Millions	(Result)	(Result)
Continuing operations		
Revenue	25,503	35,687
Revenue in recurring business	18,141	22,713
Revenue in operational investment	1,007	6,090
Other income	2,111	1,933
Finance income	764	117
Share of profit of investments accounted for using equity method	3,481	4,835
Expenses	17,127	22,264
Cost of sales	7,187	10,401
Selling, general and administrative expenses	9,095	11,296
Other expenses	542	332
Finance costs	303	235
Profit before tax	8,376	13,424
Income tax expense	1,857	4,088
Profit from continuing operations	6,518	9,336
Discontinued operations		
Revenue	3,260	1,261
Expenses	3,403	1,655
Profit (loss) before tax from discontinued operations	-143	-394
Income tax expense	38	-225
Loss (gain) on sales on discontinued operations	-	898
Income tax expense from sale of discontinued operations	-	275
Profit (loss) from discontinued operations	-181	454
Profit	6,337	9,790
Profit attributable to		
Owners of parent	6,412	9,771
Non-controlling interests	-75	19



Financial Results: Consolidated PL (JGAAP)



				Conte	
	FY14.6	FY15.6	FY16.6	FY17.3	FY18.3
JPY in Millions	(Full Year Act)				
				9 month	
Net sales	33,751	38,087	43,763	36,451	60,168
Operating profit	2,608	4,809	4,201	723	2,310
Non-operating income	2,307	3,736	3,031	3,246	3,305
Share of profit of entities accounted for using equity method	1,741	2,080	2,406	2,528	2,768
Foreign exchange gain	143	1,090	-	171	_
Non-operating expenses	472	936	1,040	292	597
Foreign exchange loss	-	-	689	-	160
Ordinary profit	4,442	7,610	6,193	3,678	5,017
Extraordinary income	630	2,463	1,392	2,265	2,669
Gain on sales of investments in securities	220	68	-	1,829	1,032
Gain on sales of shares of sub. and associates	-	-	521	386	1,471
Gain on change in equity	374	2,363	157	47	33
Gain on transfer of business	26	23	706	-	-
Extraordinary loss	38	824	10	124	67
Impairment loss	0	657	-	104	25
Profit before income taxes	5,035	9,248	7,574	5,819	7,619
Income taxes	1,887	3,855	2,385	1,525	2,133
Profit attributable to owners of parent	2,847	5,081	5,165	4,289	5,460

Note: Kakaku,com.Inc. is affiliated company for using the equity method, and started to apply IFRS from FY18.3. The figures on FY17.3 has been applied retrospectively.



Financial Results: Consolidated PL by Segments (IFRS)



JPY in	Millions	FY18.3 (Result)	FY19.3 (Result)
Reve	nue	25,503	35,687
FT	Financial Technology	5,929	6,693
MT	Marketing Technology	9,939	13,676
IT	Incubation Technology	2,553	8,022
LTI	Long Term Incubation	6,301	7,133
Profi	t before tax	8,376	13,424
FT	Financial Technology	2,809	3,174
MT	Marketing Technology	1,856	1,390
ΙΤ	Incubation Technology	1,321	6,889
LTI	Long Term Incubation	3,621	4,378

NOTE: Segment revenue and profit before tax are before elimination of intersegment transaction and corporate revenue and expenses.



Financial Results: Consolidated PL by Segments (JGAAP)



JPY in Millions		FY14.6 (Full Year Act)	FY15.6 (Full Year Act)	FY16.6 (Full Year Act)	FY17.3 (Full Year Act) 9 month	FY18.3 (Full Year Act)
Net sa	ales	33,751	38,087	43,763	36,451	60,168
MT	Marketing Technology	14,822	16,064	21,028	20,494	34,938
FT	Financial Technology	13,454	14,568	16,392	14,140	20,956
IT	Incubation Technology	5,475	7,454	6,343	1,775	3,123
LTI^*	Long Term Incubation	-	-	-	41	1,150
Profit before income taxes		5,035	9,248	7,574	5,819	7,619
MT	Marketing Technology	874	1,061	1,396	1,074	1,959
FT	Financial Technology	1,496	1,335	1,758	1,478	2,539
IT	Incubation Technology	1,595	2,804	3,105	766	1,325
LTI^*	Long Term Incubation	1,776	4,477	3,052	2,899	3,176

Note: Income before income taxes per segment is based on figures prior to elimination or group deduction, etc

*MI segment has been changed to LTI segment from FY18.3, by aiming to generate sustainable business profit in mid-long term.

Some businesses in IT segment have transferred to LTI, therefore figures on FY17.3 updated with the current category.

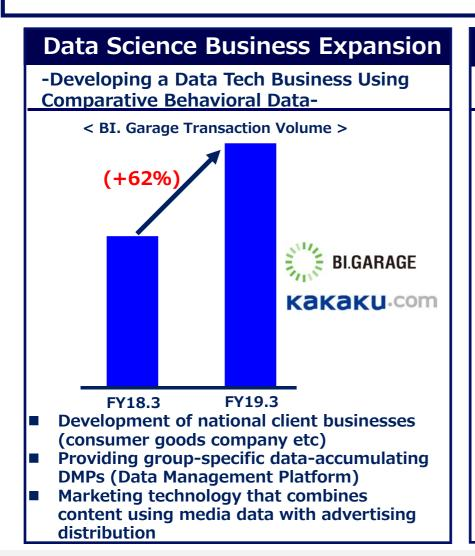


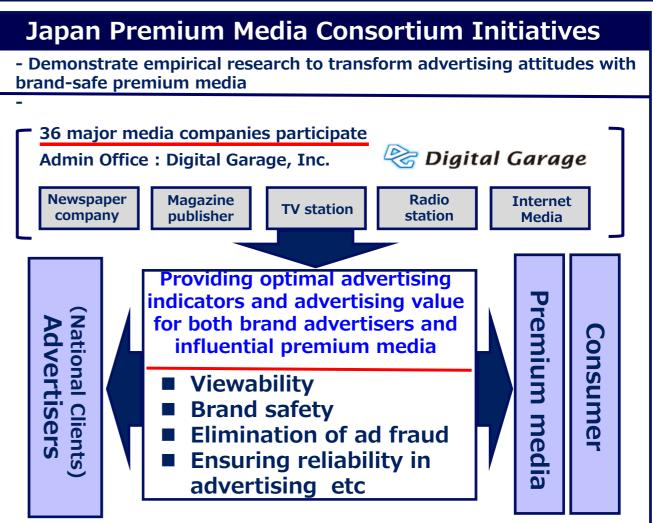
Topics: Data Science Business



Expansion of initiatives in the strategic data science business

 \sim Collaboration with Media Consortium on various demonstration experiments \sim







Press Releases



Date		Title
2019.5.9	🧞 Digital Garage	DG Lab to Host THE NEW CONTEXT CONFERENCE 2019 TOKYO on the Theme of "How to Build a Data Ecosystem"
2019.4.19	♦ CRYPTO GARAGE	Crypto Garage Developed and Executed the Contract of a P2P Protocol Based Crypto Asset Derivative Settled in Bitcoin
2019.4.12	OG INCUBATION	DG Incubation Co-leads Investment in Food E-Commerce Service GrubMarket
2019.4.1	O veritrans	VeriTrans Launches Credit Card Payment Services for Patent and Other Fee Payments to the Japan Patent Office
2019.3.25	econtext	ECONTEXT Expands its Convenience Store Payment Service to Support Barcode-based Smartphone Payments at FamilyMart
2019.3.19	🗞 Digital Garage	Digital Garage Group and Kyushu Railway Company to Build a CRM & Payment Platform for JR Kyushu Group and Jointly Develop the JR Kyupo App
2019.2.27	🧞 Digital Garage	Digital Garage's Capital and Business Alliance Partner, Welby is Approved for Listing on the TSE's Mothers Section
2019.1.29	e econtext Overitrans	Digital Garage Group's Face-to-face Payment Business Exceeds Annual Transaction Amount of 100 Billion Yen
2019.1.28	DG LAB orth authorition	DG Lab Provides AR Technology for a SOUND RPG Event Collaborated with an Eminent Musician in Japan
2019.1.21	S CRYPTO GARAGE	Crypto Garage, The First Blockchain and Finance Project Authorized by Regulatory Sandbox in Japan
2019.1.21	S CRYPTO GARAGE	Crypto Garage Launches SETTLENET Product to Boost Application Development for Blockchain Based Financial Institutions
2018.12.19	@ econtext	ECONTEXT Launches the QR Code-Based National Tax Collection Service at Convenience Stores to the National Tax Agency
2018.11.16	O veritrans	VeriTrans and Toshiba Tec Establish TD Payment, A JV Offering Multiple Payment Solutions for POS Systems
2018.11.8	🗞 Digital Garage	Digital Garage Launches "Open Network Lab Resi-Tech," a Global Accelerator Program Targeting Real Estate-Related Startups
2018.11.6	@ econtext	ECONTEXT Registered as Electronic Payment Service Provider
2018.11.1	(a) econtext	econtext Provides a Comprehensive Service for New Online Application System of Hiroshima Prefectural Board of Education
2018.10.10	PG ore reconstruct	DG Lab to Host THE NEW CONTEXT CONFERENCE 2018 SAN FRANCISCO
2018.10.5	Regional Garage	Digital Garage Exhibits at Japan Healthcare Venture Summit 2018 Hosted by the Ministry of Health, Labour and Welfare



Press Releases



Date		Title
2018.10.2	e econtext	econtext Launches Convenience Store Payment Services for Civil Fee Payments in Osaka Prefecture
2018.9.13	O veritrans	VeriTrans Provides Credit Card Payments for a PoC of Ringo Pass, JR-East's New Public Transportation Smartphone App
2018.9.4	O veritrans	Announcement Regarding Result and Completion of Repurchase of Shares through Off-Auction Own Share Repurchase Transaction (ToSTNeT-3)
2018.8.30	🧠 Digital Garage	Announcement Regarding Determination of Terms of Issue of Zero Coupon Convertible Bonds due 2023
2018.8.29	🧟 Digital Garage	Announcement Regarding the Issuance of Zero Coupon Convertible Bonds due 2023
2018.8.29	Registral Garage	Announcement Regarding Repurchase of Shares
2018.8.29	🗞 Digital Garage	Announcement Regarding Repurchase of Sharesthrough Off-Auction Own Share Repurchase Transaction (ToSTNeT-3)
2018.8.29	🍣 Digital Garage	VeriTrans and Nissen to Establish a JV in the Postpaid Shopping Business
2018.8.27	O veritrans	Digital Garage & KDDI Entered into a Basic Agreement on Strategic Alliance
2018.8.2	🧞 Digital Garage	Digital Garage and Welby Form a Capital and Business Alliance to Build a Person-Centered Health and Medical Data Platform
2018.8.1	🍣 Digital Garage	Digital Garage and Tokyo Tanshi to Establish a JV for Blockchain Financial Service R&D and Business in the Fintech Field
2018.7.20	🧠 Digital Garage	Digital Garage and iRidge's Fintech Subsidiary Collaborate in the Regional Digital Currency Field
2018.6.15	🍣 Digital Garage	Digital Garage Launches "Open Network Lab BioHealth", an Accelerator Program Specialized in Biotechnology and Healthcare
2018.5.23	🍣 Digital Garage	Digital Garage Launches One-Stop Marketing and Fulfillment Solution for Online Shopping Suppliers Aiming to Expand Overseas in Thailand and Taiwan
2018.5.17	🍣 Digital Garage	DG Lab to Host THE NEW CONTEXT CONFERENCE 2018 TOKYO on the Theme of "Governance of Regulations and Innovations"
2018.4.27	CAB OTEN SOCIETION	Digital Garage and The Hokkaido Shimbun Press Launch "Open Network Lab HOKKAIDO", an Accelerator Program
2018.4.20	& Digital Garage	VeriTrans Provides Credit Card Payments for a PoC of Ringo Pass, JR-East's New Public Transportation Smartphone App



Please note that the business forecasts and strategies covered in today's presentation are based on our current evaluation and future results may vary significantly depending on unforeseeable events or circumstances. This announcement is solely for the purpose of the investors relationship and is not for making any solicitation for investment in any securities. This announcement does not constitute an offer to sell or the solicitation of an offer to buy any securities in the United States or any other jurisdiction in which such offer, solicitation or sale would be unlawful prior to registration or qualification under the securities laws of any such jurisdiction. Any securities of our consolidated subsidiaries have not been registered under the U.S. Securities Act of 1933, as amended (the "U.S. Securities Act") and may not be offered or sold in the United States absent registration or an applicable exemption from the registration requirements of the U.S. Securities Act. Any public offering of securities to be made in the United States will be made by means of a prospectus. Such prospectus will contain detailed information about the company making the offer and its management and financial statements.